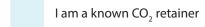
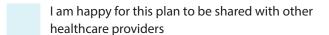
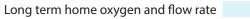
About Me

(tick all that apply)









L/min

Remember

- · Keep your action plan up to date
- Make sure your inhalers aren't empty or expired
- · Take your medications as prescribed
- · Ensure you always carry your reliever
- Regularly check your inhaler technique with your healthcare professional

My Breathlessness Plan



1. Stop what you are doing



2. Find a resting position



3. Use your fan, or the breeze



4. Begin your preferred breathing position for 2-3 minutes

If you are still feeling breathless, follow your Action Plan on the next page

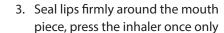
Using a spacer

If you use a metered dose inhaler (MDI), a spacer will help get the correct dose of medication into your lungs.



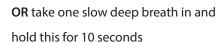
Ask your healthcare professional about a spacer, they can provide them free of charge. If you don't already have one, you need one. Spacers increase your medications effectiveness.

- 1. Shake the inhaler well (holding it upright)
- 2. Fit the inhaler into the opening at the end of the spacer





 Take 4-6 slow breaths in and out through your mouth. Do not remove the spacer from your mouth between breaths



5. Repeat steps 1-4 for further doses



Washing your spacer

Wash your spacer once a week with warm water and dishwashing liquid.

Do not rinse, drip dry to ensure that your medicine gets into your lungs and doesn't stick to the sides of the spacer.

Produced by Asthma and Respiratory Foundation NZ

info@asthmaandrespiratory.org.nz asthmaandrespiratory.org.nz

+ Respiratory FOUNDATION NZ

COPD

(Chronic Obstructive Pulmonary Disease)

Action Plan



This COPD Action Plan belongs to:

Better Breathing, Better Living

Name:

Date of plan:

Healthcare practice:

Healthcare practice phone:

Know your COPD symptoms

Know when and how to take your medicine

When I am well my 'normal' is

- I have a usual amount of cough /phlegm.
- I can do my usual activities.
- Exercise / activity
- Oxygen Saturations

% breathing room air

| | puffs | every morning |
|-----------|-------|---|
| | puffs | every night |
| | puffs | every morning |
| | puffs | every night |
| Reliever: | puffs | when you need it to relieve your symptoms |

These signs suggest my COPD is worse:

- I am more breathless
- I need my reliever medicine more often
- I am more tired / lethargic
- I am losing my appetite
- I may have signs of a fever (hot/cold flushes, temperature)

What should I do?

- Breathing control techniques
- Energy conservation techniques
- Chest clearance
- Take reliever inhaler regularly (for example every 4 hours)
- Make an appointment to see my Primary Health Care team within 3 days

Start prednisone:

Prednisone mg for days

If I have all of the following symptoms it is a sign of a chest infection:

- There is an increase in the amount of phlegm
- My phlegm has changed to a darker colour
- I am more breathless than usual

Start antibiotics for signs of a chest infection:

| times per day | for | days |
|---------------|-----|------|

I am becoming more unwell if:

- I am getting worse despite the extra medicines OR
- I am no better 48 hours after taking prednisone

What should I do?

- Breathing control techniques
- Energy conservation techniques
- · Chest clearance
- Phone my Primary Health Care team to make an urgent appointment today or go to After Hours Medical Centre

Important: You need to see a doctor today

Other instructions:

Next review date:

I'm extremely unwell

- I am very breathless
- I am not getting any relief from my reliever medicine
- I am scared
- I maybe unusually confused or drowsy
- · I may have chest pain

What should I do?

- Dial 111 for an ambulance or press your medical alarm button
- Take extra reliever as needed until the ambulance arrives
- Breathing control techniques

| Plan prepared by: _ | | |
|---------------------|--|--|
| | | |

Signature:_____

Normal for me